kontron

The Power of IoT

Investor Presentation

June 2024

Who we are Leader of Smart Industrial IoT Solutions



Employees*

0 1.9bn

on 190m

Revenue (EUR)* Invested R&D (EUR)*

190m100m>10%EBITDA(EUR)*Net Result (EUR)*Organic growth*

Member of SDAX[®] Member of TecDAX[®]

HQ in Austria; listed in Germany

*Management estimates for 2024 and organic growth mid-term guidance.



Focused on large and growing B2B-IoT market

Number of connected IoT devices grows globally by 30%

Fully integrated technology platform Integrated (SW+HW) solutions

Driven by customers success, blue-chip customers

>4,500 customers in total

Leading provider of disruptive IoT technologies

Real time 5G/6G connectivity, susietec® toolset, KontronOS, Kontron Grid

At the heart of many disruptive industries






High-speed trains



Autonomous Driving



In-flight communication systems



Smart Factory



Smart Solar & GreenTec

The IoT Market



Key Metrics

64 billion

connected IoT devices by 2025 worldwide (from 29 billion in 2022)

\$ 254 billion

Industrial IoT revenues in FY23; expected 13% CAGR (2024-2028)

Focus Industries





31% growth

machines connected to the Internet by 2025



21% adoption

of 5G across mobile internet connections by 2025



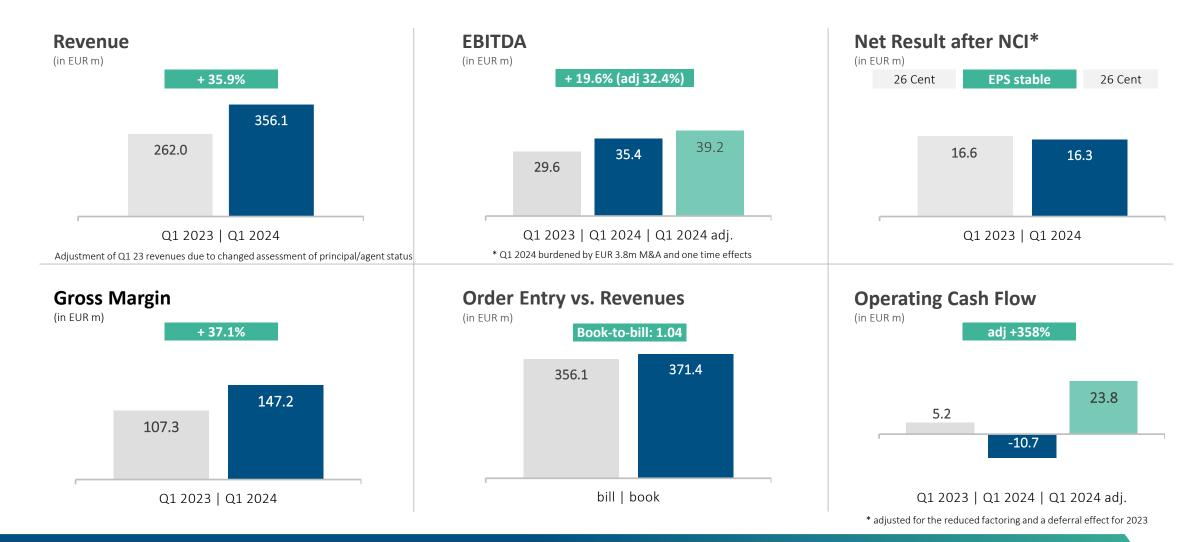


High entry barriers: single source customization - real time software - expensive customer products with low volume

Sources: Mgmt. estimates, Techjury, Ericsson, Enterra Solutions, Markets and Markets, Market Data Forecast, McKinsey Global Institute, Statista

KPIs Q1 2024

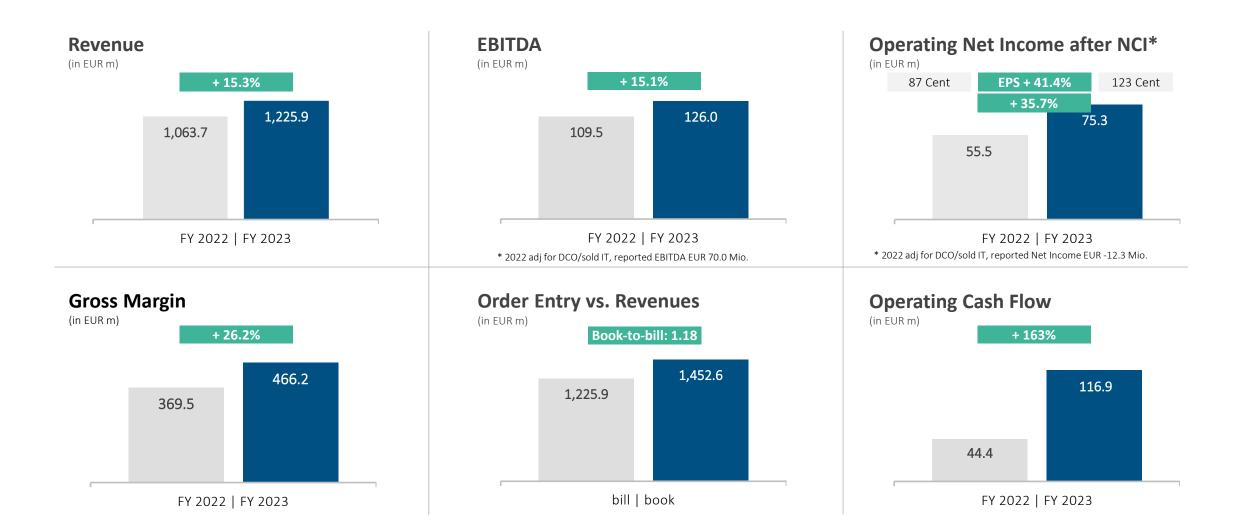




5

KPIs FY 2023





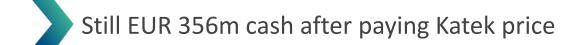
Kontron Group Balance Sheet



Equity and liquidity very strong

in m EUR	3/31/2024	12/31/2023
NON-CURRENT ASSETS	716.2	492.5
Tangible assets	224.5	110.4
Intangible assets	146.0	102.4
Goodwill	273.7	216.6
Other assets	72.0	63.0
CURRENT ASSETS	1,168.1	878.2
Inventories	443.8	229.1
Trade receivables	239.0	213.6
Contract assets from customers	53.3	38.1
Cash and cash equivalents	356.2	332.2
Other receivables and prepayments	75.8	65.2
Assets classified as held for sales	0.0	0.0
Total assets	1,884.4	1,370.7

in m EUR	3/31/2024	12/31/2023
EQUITY	670.2	604.0
Accumulated results	479.1	462.8
as of treasury shares	-44.7	-43.0
NON-CURRENT LIABILITIES	388.4	136.1
Long-term loans and borrowings	233.5	60.1
Other liabilities and provisions	154.9	76.0
CURRENT LIABILITIES	825.8	630.6
Trade payables	325.0	273.1
Contract liabilities from customers	77.5	69.6
Short-term loans and borrowings	204.0	150.9
Other liabilities and provisions	219.2	137.0
Liabilities classified as held for sale	0.0	0.0
Total liabilities & equity	1,884.4	1,370.7
Equity ratio	35.6%	44.1%
Total net cash/(net debt)*	-81.4	121.2
Working capital**	357.8	169.6



8

Additional disclosures

Q1 2024

Katek share in Q1 results	Kontron Q1/24	Katek share Q1/24 (March)
Reported revenues	356.1	54.1
Gross margin (in %)	41.3%	35.8%
EBITDA (adjusted)	39.2	5.3
Net result	16.3	0.6
Inventory	443.8	211.0
Cash	356.2	28.6
Financing debt	-437.6	-105.2
Order backlog	1,842	140
Design wins	5,347	1,346

2024 we expect EUR 13m net profit from Katek

Organic growth Q1 - 2	024		Q1-2024	Q1-2023
Reported revenues			356.1	262.0
Acquisitions in Q1-20	24		-88.1	
Divestments of Q1-20)23			-18.7
Organic growth = 10.2	2%		268.0	243.3
in EUR m	Result	EBITDA -	extraordinary Ef	fects
EBITDA (reported)	35.4			
Adjustment	3.8	M&A and one-	time effects	
EBITDA (adjusted)	39.2			
in EUR m	Result	Cash flow	- extraordinary	/ Effects
Op Cashflow(reported	l) –10.7			
Adjustment	18.9	Year-end tu	rn effect 2023 (s	see EC 2023)
Reduction Factoring	15.6			
Op. Cashflow (adjusted	d) 23.8			



Strong cash generation

Liquidity further expanded

Status liquidity

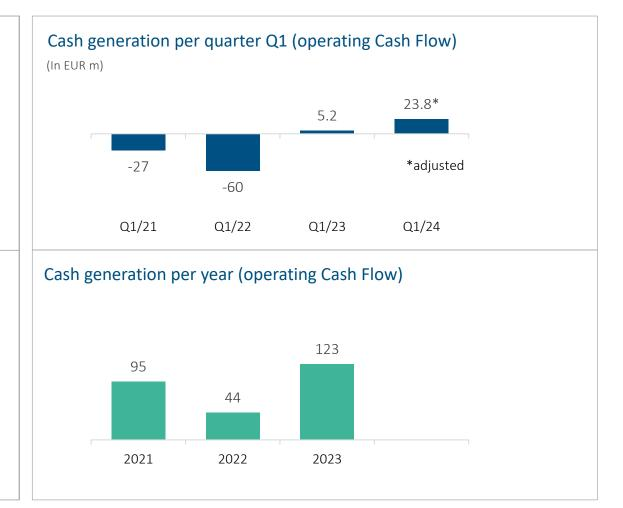
- > EUR 356m cash and cash equivalents
- > EUR 19m ST receivables from Vinci (in Q2)
- > EUR 130m available lines
- > EUR 90m additional lines amidst Katek integration
- Liquidity amounts to EUR 600m but only to be used cautiously in strengthening of business

Shareholder participation

- > Rule: Spend 50% of net earnings in Dividend or SBB
- > EUR 31m: Dividend paid out in 2024

2024 dividend of 50 EUR Cent/share in May (+43% vs 2022)

2023: special dividend of EUR 1/share due to the sale of the IT service business; 2022: EUR 0.35, 2021: EUR 0.30





Kontron: Major KPIs

Strong operational development



in EUR m	Q1 2024	Q1 2023	Comment
Revenues	356.1	262.0	+35.9%; Katek contributed EUR 54m
Gross Margin (in %)	41.3%	41.0%	Strong gross margin result of the strategic realignment towards IoT
EBITDA	35.4	29.6	Q1 2004 includes 3.8m M&A costs and one-off effects
Net profit	16.2	16.6	Q1 2024 Includes M&A costs and one-off effects
Equity ratio	35.6%	44.1% (YE23)	Back to 40% in 2025
Working Capital	357.8	169.6 (YE23)	Increase in inventories from Katek
Operating CF (adj.)	23.8	5.2	Adjusted for factoring and year-end turn effect 2023
FTE	7,838	4,838 (YE23)	Majority are engineers
Net cash(+)/debt(-)	-81.4	121.2 (YE23)	Target: back to net cash in 2025

Design win volume increases to EUR 5.4 billion

Backlog rose to EUR 1.8 billion

Major order for smart wallboxes

21.05.2024 | Austria

Kontron AG, a global leader in IoT technology, has been greenlit to supply smart charging stations for electric

Kontron signs a contract over EUR 30m for optical network solutions

05.12.2023 | Austria

Kontron, a pioneering force in IoT technology, announces the signing of a contract exceeding EUR 30m for fiber optic solutions. The new client is a significant player in the telecommunications sector in Germany. Kontron's Slovenian subsidiary for broadband solutions will support the Telco operator with cutting-edge server systems and software for the operation and optimization of the opti-

Strong growth in the avior Contract win - Kontron sil Fibre-to-the-home for Kontron AG: New year begins with market: Kontron announce contracts with romanian design wins amounting to 13.09.2023 | Austria volume of EUR 100m

10.10.2023 | Austria

Kontron and Thales GTS România S.R.L. signed no lower double-digit million range on implement system in Romania.

Kontron announces the securing of two design A milestone in the further development of railwa Speed Connect Austria's fibre-to-the-home bined volume of approximately EUR 100m. Th Kontron providing IFEC systems to be installed

technology

been set. With this project the rail communication ated by multiple airlines, including one that utilize The safety of the commercial traffic will increas The contract in the mid double-digit millio tions technology group through its Axians brand. With this sale, "Lugoj – Timisiora East" and "Cluj Napoca–Oradea–Episcopia Bihor

Kontron wins a EUR 34 Mio Contract wins: Kontron signs 3 contract for a GSM-R system in the major railway contracts worth Czech Republic exceeding EUR 100m

13.03.2024 | Austria

Kontron Transportation, a company of Kontron group won the public procurement for the construction of a GSM-R (Global System for Mobile Communication-Railways) system in the Czech Republic.

Kontron: Another design win of over EUR 50 million from a heavy machinery manufacturer - Design win volume increases to EUR 3.7 billion

23.11.2023 | Austria

· Development contract for autonomous driving and operational

households in Austria major new orders and new brand identity

29.06.2023 | Austria

Speed Connect Austria signed

Kontron group contributes to the access

10.01.2023 | Austria Contract in the mid double-digit million ran

23.10.2023 | Austria

07.02.2024 | Austria

Linz, 10.01.2023: Technology group Kontron (www.kontron.com, ISIN AT0000A0E9W5, WKN A0X9EJ, KTN) has seen a successful end to the business year. In addition to signing major new strategic contracts, home networks by implementing the active Kontron completed the sale of the majority of its IT services business to VINCI Energies S.A., which is a global information and communica-

Vienna, February 07, 2024 - Kontron announces contract wins in

Ireland, Austria, and Slovenia worth exceeding EUR 100m. With

management amounting to a total

Kontron is pleased to announce two design wins with combined

lifetime revenues of approximately EUR 25 million, Kontron will

support its customers with solutions in the field of energy

Kontron announces two design

wins in the field of energy

of FUR 25 million




kontron

Kontron 2024 structure

10 divisions in 3 segments

Europe

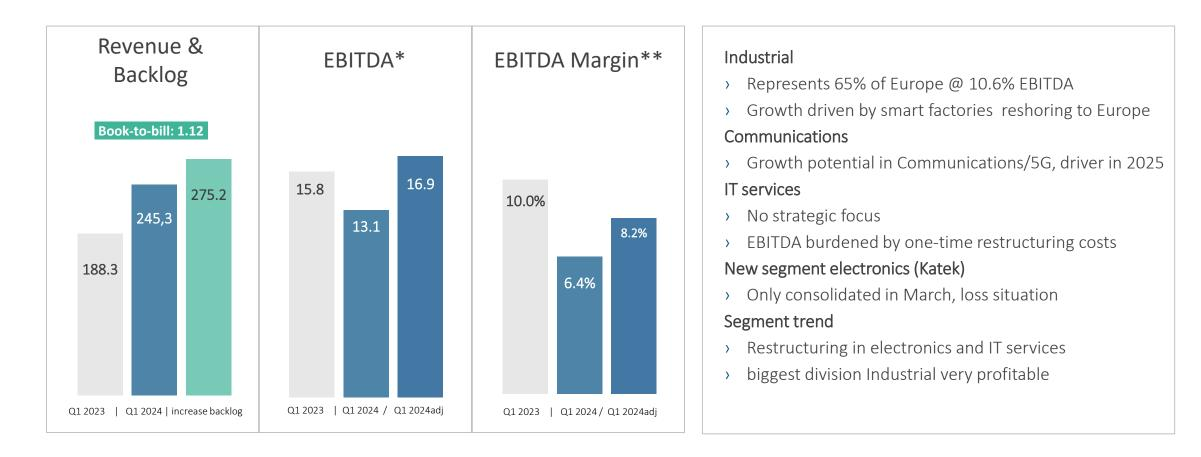


* incl. EUR 1,900m external and EUR 520m IC revenues ** Margin on external revenues



Europe: Strong growth in industrial IoT technology





Cash cow for Kontron Group

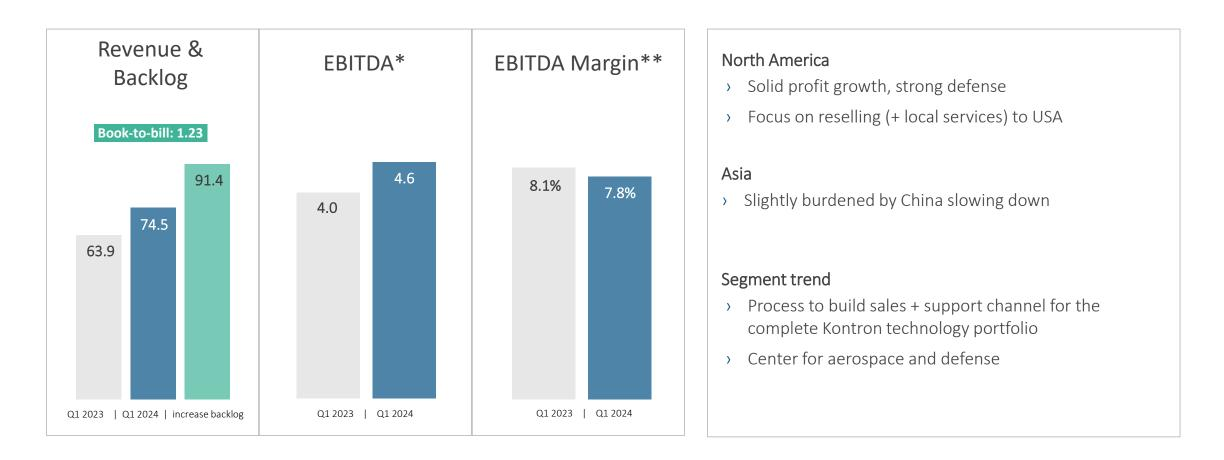
* EBITDA before Intercompany HQ fees (part of Europe Segment)

** EBITDA before HQ fee in % of external revenue

Global: Back to normal profitability



Sales channel to sell European technology & customizing



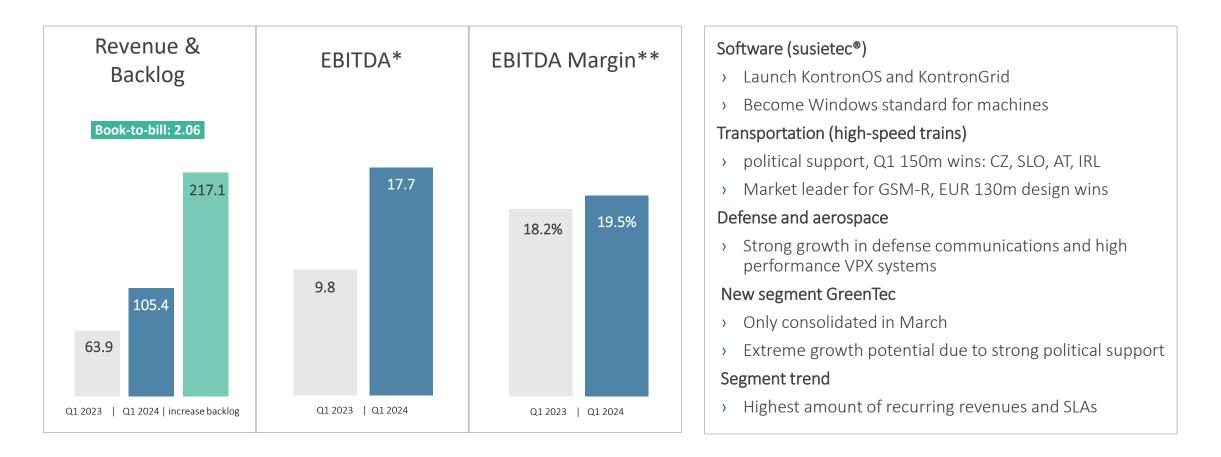
America performs well in solutions segment in defense

** EBITDA before HQ fee in % of external revenue

Software + Solutions: Fast growing



Strongest growing segment with strongest margin



> most profitable and strongest growth segment, generated 50% of Group EBITDA in Q1 2024

Katek integration

Margin step forward



Target Agenda 2025

~140m

Jan 18	Signing: 60% in Katek for EUR 129m	\bigotimes	Road to	o Net In	come imp	rovemer	nt Kontro	n
March	Closing & consolidation	\bigotimes						Т
March	EUR 125m acquisition loan	\bigotimes		Added by	Net income guidance	Added by Katek 2025**	Kontron growth	A
April 15	EUR 15/share tender offer launched	\bigotimes	Net income guidance FY24	Katek 2024**	FY24 incl. Katek	31m*		
mid May	Tender offer completed & delisting	\bigotimes	guidance 1124	13m*				
Q2 2024	Integration completed		87m		100m			
2025/26	Potentially Squeeze out		* • •					

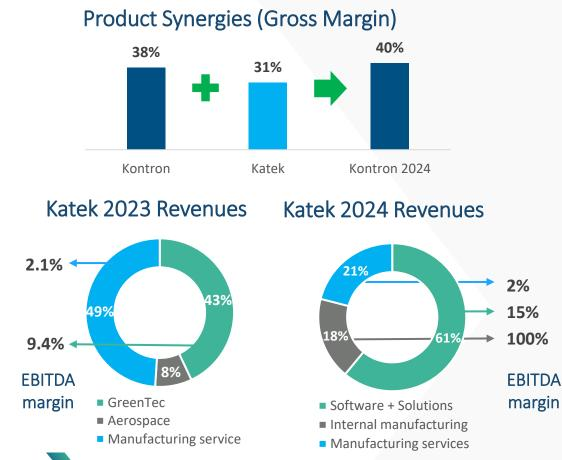
* Minorities remaining ** Based on Kontron technology

→ Katek is a game changer for increasing profit and revenues

Why is Katek a good acquisition ?

Transforming Green Technologies with IoT software





Huge product synergies (we expect +5% GM = EUR 32m)

- > Katek's solar and EV charger products are highly profitable
- Adding intelligence and IoT connectivity will increase customer benefits and EBITDA margin significantly
- Kontron will utilize 40% of Kateks manufacturing capacity and increase further – "made in Europe" politically supported

Cost synergies (EUR 12m)

- > Benefitting from favorable financing terms of Kontron
- > Only one stock exchange listing
- > Administrative cost savings

GreenTec Division will achieve 15% EBITDA in 2024 for Kontron's Software + Solutions segment

Strong brainpower for disruptive applications

3,000 engineers = highest engineering power in the industry

Software for all IoT end devices

> High margins and long-term service contracts

Basic IoT software ("Windows for machines")

- KontronOS (highest security standard, remote maintenance/control)
- ✓ Kontron Grid connects up to 1mn devices to smart grids
- ✓ Many new products for killer applications
- Division S+S started 4 years ago, currently achieves >50%
 GM (at very fast growth)
- > Target: install on all Kontron and other IoT devices

Artificial Intelligence

 HAILO chips for customized scalable applications

- ✓ Video surveillance, defect detection, robotics
- > Target: get IoT applications smarter and simpler to operate

Smart solutions for vertical markets

High margins and long-term service contracts

Mission-critical control systems for high-speed trains

- European Train Control System Level 3
- New standard FRMCS will accelerate migration and requires 5G

GreenTec with IoT software

- ✓ Solar systems connected to the IoT grid (smart home)
- Smart e-mobility chargers connected to the grid

Aerospace and defense

- Mission critical
- ✓ VPX highest performance for defense
- ✓ SGOS installed in 4,000 planes





kontron





Revenues potential for disruptive applications



Extremely strong growth in upcoming years



History and 2024 forecast





(in EUR million)	Guidance 2024	Y-o-y growth
Revenue	1,900	55%
EBITDA	190	51%
Net Income	100	33%

Agenda 2025 (released 2022) targeted EUR 2bn revenues and EUR 140m net income -> appears realistic





Why invest in Kontron?



Profitable long-term growth



\$

- Present in several high growth markets disruptive technologies
- > Margin improvement of GreenTec products by IoT software
- > Utilise European technology and security worldwide
- Highly diversified, global and long-term customer base in a niche market with high entry barriers

Engineering excellence

 Unmatched R&D power of 3,000 engineers and annual spending of EUR 190m



 Cost-efficient in-house engineering resources in CEE (average salary: 51k p.a.) as an attractive Western employer

Strong financial position

- > Cash conversion rate target of 75%
- > Solid tax shield in Austria
- > Low debt profile in high-interest environment
- > <0.75x Net debt/EBITDA expected, will improve in view of planned inventory reduction

Attractive shareholder return

- > Strong cash-generating business
- > 50% of net income distributed to shareholders
- > Dividend in 2024 of EUR 0.50 per share
- Upside potential: PE ratio of 13.7 (2024E)*









Disclaimer

This document includes 'forward-looking statements'. Forward-looking statements are all statements, which do not describe facts of the past, but containing the words "believe", "estimate", "expect", "anticipate", "assume", "plan", "intend", "could", and words of similar meaning. These forward-looking statements are subject to inherent risks and uncertainties since they relate to future events and are based on current assumptions and estimates of Kontron AG, which might not occur at all or occur not as assumed. They therefore do not constitute a guarantee for the occurrence of future results or performances of Kontron AG. The actual financial position and the actual results of Kontron AG, as well as the overall economic development and the regulatory environment may differ materially from the expectations, which are assumed explicitly or implicitly in the forward-looking statements and do not comply to them. Analysts and investors, and any other person or entity that may need to take decisions or prepare or release opinions about the shares / securities issued by Kontron AG are cautioned not to place undue reliance on those forward-looking statements, which speak only as of the date of this document. Past performance cannot be relied upon as a guide to future performance.

Except as required by applicable law, Kontron AG undertakes no obligation to revise these forward-looking statements to reflect events and circumstances after the date of this presentation, including, without limitation, changes in Kontron's business or strategy or to reflect the occurrence of unanticipated events. The financial information and opinions contained in this document are unaudited and are subject to change without notice. This document contains summarized information or information that has not been audited. In this sense, this information is subject to, and must be read in conjunction with, all other publicly available information, including if it is necessary, any fuller disclosure document published by Kontron AG. None of the Company, its subsidiaries or affiliates or by any of its officers, directors, employees, advisors, representatives or agents shall be liable whatsoever for any loss however arising, directly or indirectly, from any use of this document its content or otherwise arising in connection with this document.

This document or any of the information contained herein do not constitute, form part of or shall be construed as an offer or invitation to purchase, subscribe, sale or exchange, nor a request for an offer of purchase, subscription, sale or exchange of shares / securities of Kontron AG, or any advice or recommendation with respect to such shares / securities. This document or a part of it shall not form the basis of or relied upon in connection with any contract or commitment whatsoever.

This document does not constitute an offer to purchase securities in the United States, Canada, Australia, South Africa and Japan. Securities, including the bond of Kontron AG may not be sold or offered for sale within the United States or to or for the account of / in favor of US citizens (as defined in Regulation S under the U.S. Securities Act of 1933 in the current version (the "Securities Act") unless they are registered under the regulations of the Securities Act or unless they are subject to an exemption from registration. Neither Kontron AG nor any other person intend to register the offer or a part thereof in the United States or to make a public offer of the securities in the United States.

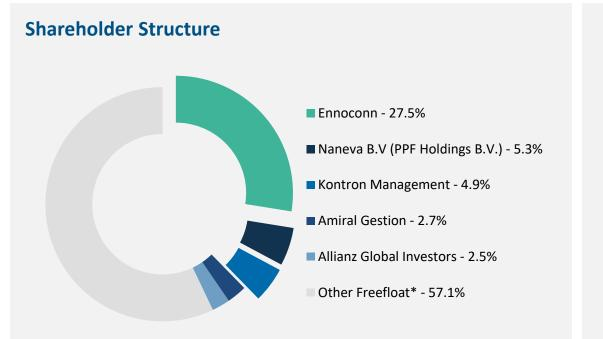




The Kontron Share

SDAX[®] & TecDAX[®] member





Coverage**

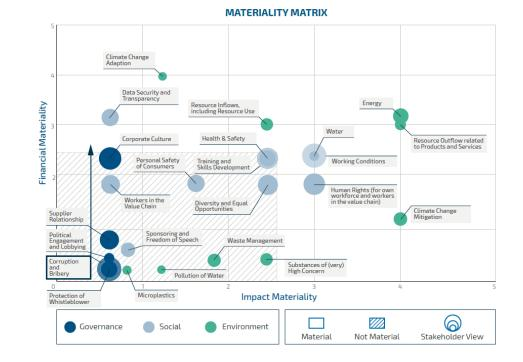
Erste Group	Buy: EUR 26.50
Hauck & Aufhäuser	Buy: EUR 36.50
Jefferies	Buy: EUR 29.00
Kepler Cheuvreux	Buy: EUR 25.00
mwb research (prev. Alster)	Buy: EUR 34.00
Pareto Securities	Buy: EUR 29.00
Stifel	Buy: EUR 27.00
Warburg Research	Buy: EUR 26.00
Average Target Share Price	EUR 29.30

Target: Increase strategic shareholder base

1 additional analyst will take on coverage of Kontron

Update on ESG: Achievements





Recognition of Kontron's ESG efforts

MSCI: BBB (stable since 2021)

MSCI ESG RATINGS

- > EcoVadis: 50 rated above industry average
- > Sustainalytics: 20.2 (low risk starts at 20)
- > Moody's: 38 improvement by 4 points since 2022
- > ISS ESG: stable
- > Double Materiality Analysis (CSRD requirement) was completed 10 material topics identified
- > Education

Kontron Sustainable Leadership Academy 2024 (focus on female employees) Data Security Training Focus

> Employee Survey – conducted among approx. 4,700 employees

Update on ESG: Outlook & Targets



- > Corporate Carbon Footprint (Full disclosure on Scope I, II, III)
- > Climate Risk Analysis
- > EU Taxonomy alignment
- CSRD compliance Sustainability Statement 2024 (ESRS)
 based on Double Materiality Analysis
- Connecting sustainable Energy and ESG for higher performance
- > GreenTec Upgrading GreenTec with IoT
- > CSDDD preparation



Competitive landscape

FY 2023 results



Leap forward in 2024

Selected competitors in Industrial IoT	Revenue (in USD m)	Region
Curtiss Wright*	2,845	North America
Kontron	2,100	Europe
Advantech	2,000	Europe
Beckhoff**	1,600	Europe
ABB B&R	1,100	Europe
Mercury*	1,000	North America
Adlink	370	Asia
Seco	230	Europe
Eurotech	100	Europe
% as of total market (USD 254bn)	4%	

* Also not Industrial IoT revenues

** FY22 revenues

Our distinctive competitive advantages

- > Unmatched R&D scale: EUR 190m annual investments
- > Cost efficient solutions: EUR 51k p.a. average salary
- Differentiated technology platform for high-value lowvolume use cases
- > Tech Alliance with Foxconn, Ennoconn, Sharp, ARM